STORM SHELTER

LOCALLY MANUFACTURED, PRECAST CONCRETE SHELTER WITH STEEL DOOR,

BOTH CERTIFIED TO MEET NSSA STANDARD

5'-0" (60") WIDE X 5'-0" (60") LONG X 6'-6½" (78½") HIGH INSIDE DIMENSIONS **VCP ITEM #SS-505065-AG (8 PERSON)**

6'-0"

5'-9½"

4 SWIFT LIFT PINS
FOR LIFTING

19" TYP.

3³/₄" TYP.

SHEET 1 OF 2



SHELTER ABOVE SHOWN WITH PRECAST CONCRETE BASE AS DETAILED ON SHEET 2 OR THE SHELTER CAN BE SOLD WITHOUT PRECAST CONCRETE BASE & PLACED ON CUSTOMER'S 9'x9'x8" THICK CAST-IN-PLACE PAD & SECURED WITH ½" ANCHORS

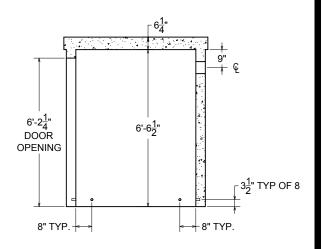
PLAN VIEW

 $6\frac{1}{4}$ " 12' 12' TYP. TYP. 8¹/₂" TYP. 6" DIAMETER DUCT 2'-0" TYP **TERMINATOR FOR VENT** 3/4" INSERTS CAST IN TO BOLT ON DOOR FRAME, TYP. OF 10 2'-0" TYP. 3/4" INSERTS CAST IN FOR 3/4" BOLT & PLATED 1'-6³" TYP. STEEL ANGLE IRON $2'-11\frac{1}{4}$ " CONNECTION, TYP. OF 8 8" TYP. 8" TYP.

STORM SHELTER ALSO PROVIDED WITH:

STEEL DOOR CERTIFIED TO MEET NSSA STANDARD

STEEL DEFLECTOR PLATE OVER THE 6" DUCT TERMINATOR FOR VENT (NOT SHOWN)



ELEVATION VIEW

SECTION VIEW

UNIT WITH PAD & DOOR WEIGHS APPROXIMATELY 16,000 LBS.

*ACTUAL DIMENSIONS OF CONCRETE PRODUCTS MAY VARY SLIGHTLY *PRODUCT & DRAWING SUBJECT TO CHANGE WITHOUT NOTICE

NOTES:

- CONCRETE: 5,000 P.S.I. (MINIMUM)
- REINFORCING: GRADE 60; EQUAL TO #4 REBARS @ 12" O.C.E.W. (MIN.)
- SEE STRUCTURAL DESIGN FOR COMPLETE REINFORCING DETAILS
- EXTERIOR WALLS PROVIDED WITH VERTICALLY ORIENTED BARNWOOD FINISH

DRAWING NOT TO SCALE

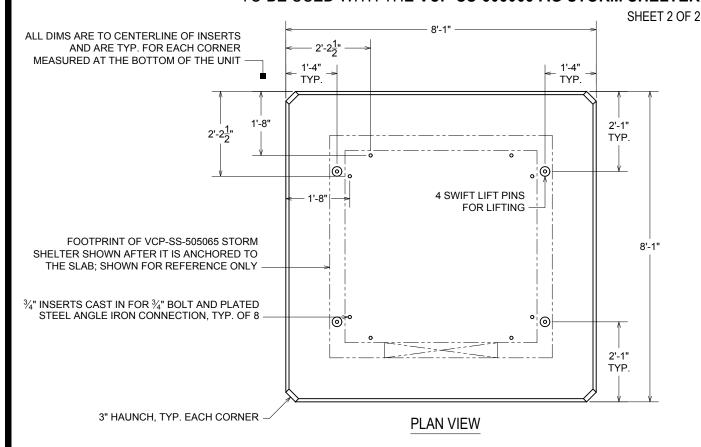
55-505065-AG.DWG DATE CREATED: 7/12 UPDATED: 4/13

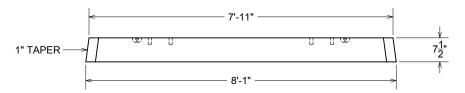
Concrete products, i

- 12650 Tucson Street
 Henderson, Colorado 80640
 2671 South Greeley Hwy
 Cheyenne, Wyoming 82007
 10021 Amarillo Blvd East
 Amarillo, Texas 79108
- 303-659-3747, Fax 303-659-1333 307-634-0695, Fax 307-634-0694 806-374-3747, Fax 806-335-3717

STORM SHELTER PAD

8'-1" WIDE X 8'-1" LONG X 71/2" THICK OVERALL DIMENSIONS TO BE USED WITH THE VCP-SS-505065-AG STORM SHELTER





SECTION VIEW

WEIGHTS:

- PAD WEIGHS APPX. 6,100 LBS.

NOTES:

- CONCRETE: 5,000 P.S.I. (MINIMUM)
- REINFORCING: GRADE 60; EQUAL TO #4 REBARS @ 12" O.C.E.W. (MINIMUM)
- SEE STRUCTURAL DESIGN FOR COMPLETE REINFORCING DETAILS
- COLOR: STANDARD GRAY CONCRETE
- FINISH: SMOOTH HAND TROWEL FINISH

ACTUAL DIMENSIONS OF CONCRETE PRODUCTS MAY VARY SLIGHTLY

PAD DELIVERED USING A SEMI-TYPE BOOM TRUCK WITH LIMITED REACH; SUFFICIENT ACCESS IS **NECESSARY TO SET THE PAD IN PLACE**

PAD CAN BE DELIVERED & SET IN PLACE ON A LEVEL & PROPERLY PREPARED SHELTER LOCATION IN AN AREA NOT SUBJECT TO FLOODING

DRAWING NOT TO SCALE

DATE CREATED: 7/12 UPDATED: 4/13

STORM SHELTER PAD. 505065-AG, DWG ncrete products, i

303-659-3747, Fax 303-659-1333 307-634-0695, Fax 307-634-0694 806-374-3747, Fax 806-335-3717 12650 Tucson Street • Henderson, Colorado 80640 2671 South Greeley Hwy • Cheyenne, Wyoming 82007 10021 Amarillo Blvd East • Amarillo, Texas 79108